## RAILROAD COMMISSION OF TEXAS

CHRISTI CRADDICK, *CHAIRMAN* WAYNE CHRISTIAN, *COMMISSIONER* JIM WRIGHT, *COMMISSIONER* 

> INTERNAL OIL AND GAS DIVISION Clay Woodul Assistant Director, Field Operations

#### M E M O R A N D U M

May 7, 2021

MEMORANDUM TO:	Chairman Christi Craddick Commissioner Wayne Christian Commissioner Jim Wright
FROM:	Clay Woodul Assistant Director, Oil and Gas Division Field Operations
SUBJECT:	Field Operations Section Monthly Report of State Managed Well Plugging Activities April 2021, FY 2021

Attached is the monthly report titled "State Managed Well Plugging Activities" for the Field Operations Section of the Oil and Gas Division. This report contains the following:

- 1. Monthly and cumulative performance measure summaries of the state managed well plugging activities of this Section.
- 2. Summary graphs of wells plugged, cost of wells plugged, number of salvage operations, and salvage proceeds.

The information contained in this report includes only those wells that have been physically plugged, invoiced by the plugging contractor, and approved for payment by Field Operations. Plugging operations are tracked daily to monitor the progress in meeting the FY 2021 goal of plugging 1,400 wells. As of April 30, 2021, a total of 1140 wells have been physically plugged, though not all of them have yet been invoiced and approved for payment.

KCW Attachments

<u>Clay Woodul</u> Clay Woodul

Assistant Director, Oil and Gas Division Field Operations

cc: (via email) Wei Wang, Executive Director Danny Sorrells, Director, Oil & Gas Division Megan Neal, Director, Office of General Counsel-Enforcement Jeremy Mazur, Director Government Relations Paul Delaney, Internal Auditor R.J. DeSilva, Director Communications Ryland Ramos, Office of the Governor District Directors

#### RAILROAD COMMISSION OF TEXAS Oil and Gas Division Field Operations Section Monthly State Managed Plugging Activities April 2021

Outcome Measure: Percentage of Kn Plugging/Orphaned Wells).	nown Orphaned W	Vells Plugged with the Use of State Funds (State Managed	
April	1.85%		
Fiscal Year-to-date	13.39%		
Performance Measure Goal	25 %		
Terrormance Measure Goar	23 70		
Output Measure: Number of Orphaned April	l Wells Plugged wi 131	th the Use of State Funds.	
Fiscal Year-to-date	-		
	946		
Performance Measure Goal	1,400		
		ls Plugged with the Use of State Funds.	
April	351,592		
Fiscal Year-to-date	2,054,850		
Performance Measure Goal	3,400,000		
Efficiency Measure: Average Number	of Days to complet	e a State Managed Well Plugging. From Contract Award Date	
April	45.2		
Fiscal Year-to-date	37.9		
Performance Measure Goal	60		
		ved for Plugging with the Use of State Funds.	
April	85		
Fiscal Year-to-date	1177		
Performance Measure Goal	1,000		
Explanatory Measure: Number of Kno	own Orphaned Well	s in Non-compliance with the Commission's Plugging Rule.	
April	7,063		
Performance Measure Goal	6,000		
Explanatory Measure: Number of Wel			
April	311		
Fiscal Year-to-date	4,169		
Performance Measure Goal	5,500		
Explanatory measure: Percentage of A	ctive Well Operato	rs Who Have More Than 25% of Their Wells Inactive.	
April	47.9%		
Performance Measure Goal	41%		
Explanatory measure: Numbered shut-in/inactive wells.			
April	147,017		
Performance Measure Goal	117,000		

### **RAILROAD COMMISSION OF TEXAS Oil Field Cleanup**

### Monthly State-Funded Plugging, Pollution Abatement and Salvage Activities **Commissioners Report** 04/01/2021 to 04/30/2021

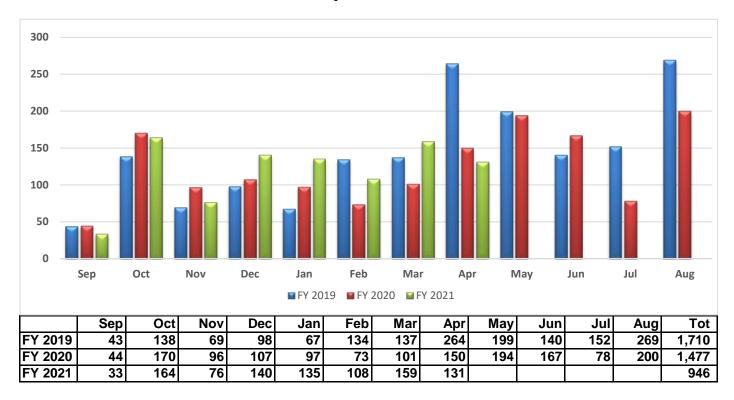
State-Funded Plugging Activities	
Number of wells approved for plugging this month	85
Estimated cost of approvals	\$ 2,703,600.00
Number of wells approved for this fiscal year	1177
Number of approved wells remaining to plug	1680
Estimated cost to plug remaining approvals	\$ 74,614,183.84
Number of pluggings completed this month	131
Total cost to plug wells completed this month	\$ 3,393,362.50
Number of pluggings completed this fiscal year	946
Cost of pluggings completed this fiscal year	\$ 21,003,297.94
Pollution Abatement Activities	
Number of pollution abatements approved this month	4
Estimated cost of approvals	\$ 800.00
Number of pollution abatements approved for this fiscal year	23
Number of pollution abatements remaining	68
Estimated cost to pollution abatements remaining	\$ 1,253,460.00
Number of pollution abatements completed this month	0
Total cost of pollution abatements completed this month	\$ 0.00
Number of pollution abatements completed this fiscal year	14
Cost of pollution abatements completed this fiscal year	\$ 86,185.51
Salvage Activities	
Number of salvage activities completed this month	12
Total proceeeds received this month	\$ 40,091.00
Number of solvege estivities completed this fiscal year	265

Number of salvage activities completed this fiscal year

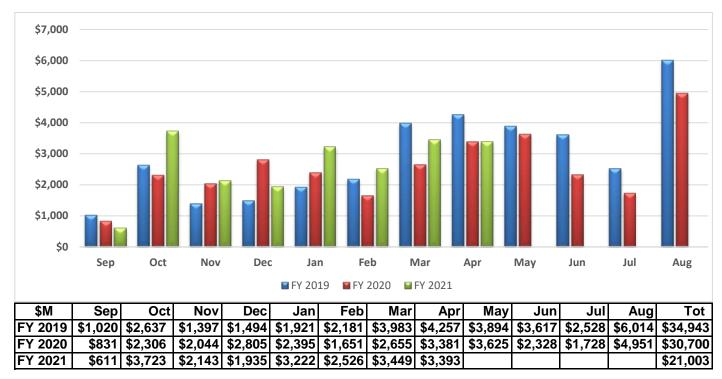
Total proceeds received this year

265 \$ 542,147.18

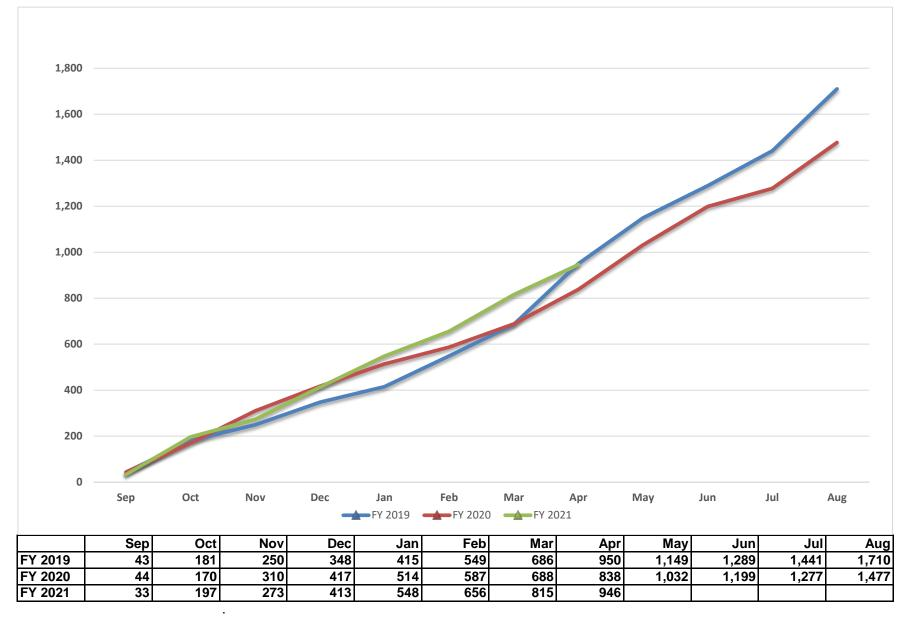
# State Managed Well Plugging Program Monthly Wells Plugged April 2021

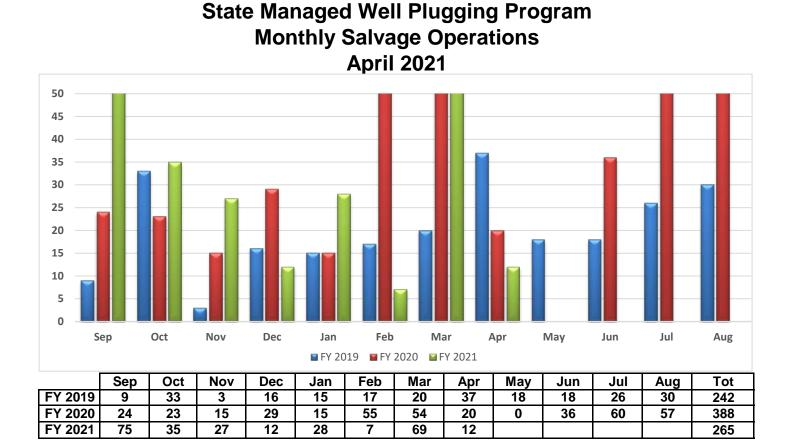




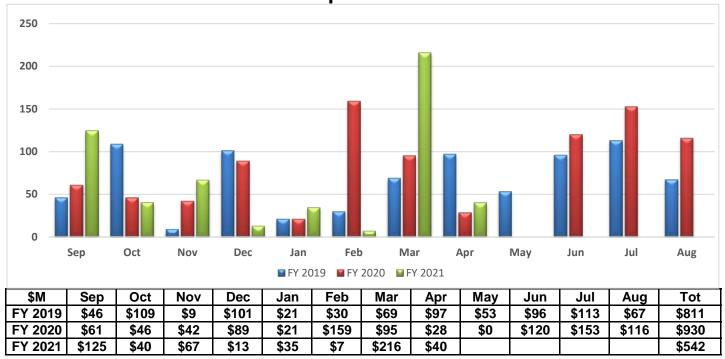


# State Managed Well Plugging Program Cumulative Wells Plugged April 2021





### State Managed Well Plugging Program Monthly Salvage Proceeds April 2021



## State Managed Well Plugging Program Cumulative Salvage Proceeds April 2021

